# **Cutimed® Sorbact®**

Safe and effective infection management


Up to **73.1%** bacterial reduction in critically colonised wounds<sup>1</sup>

<sup>1</sup> Mosti et al. Comparative study of two antimicrobial dressings in infected leg ulcers: a pilot study. J Wound Care. 2015 Mar;24(3):121-2; 124-7


## Cutimed®


# Is it time to go green?

Due to the **purely physical mode of action, Cutimed**<sup>®</sup> **Sorbact**<sup>®</sup> binds and removes bacteria without the release of any antimicrobial agents. So experience the effectiveness of **Cutimed**<sup>®</sup> **Sorbact**<sup>®</sup>.



<sup>1</sup> Mosti et al. Comparative study of two antimicrobial dressings in infected leg ulcers: a pilot study. J Wound Care. 2015 Mar;24(3):121-2; 124-7





### **Safely binds bacteria and fungi**

**Cutimed® Sorbact®'s effectiveness** is based on a **purely physical mode of action.** This creates a variety of benefits, which make your **daily work safe:** 

- No contraindications known\*
- No release of antimicrobial agents
- Low risk of allergies

#### In addition, the dressing can be used for:

- Prolonged duration of treatment\*\*
- Children\*
- Pregnant and breastfeeding women due to its physical mode of action\*
- Consider limitations mentioned in the IFU in regard of Cutimed Sorbact gel
- \*\* The dressing changes should be considered acc. to patient specific needs and limitations given by the IfU.









## A variety of dressing options

1. Choose Cutimed<sup>®</sup> Sorbact<sup>®</sup> for prevention and infection management<sup>1,2</sup>



- 2. Be safe as you can use it for chronic and acute wounds with no known contraindications
- **3.** Ease your application





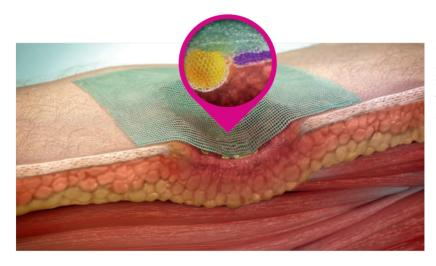
Stanirowski et al. Randomized Controlled Trial Evaluating Dialkylcarbamoyl Chloride Impregnated Dressings for the Prevention of Surgical Site Infections in Adult Women Undergoing Cesarean Section. Surg Infect (Larchmt). 2016 Aug;17(4):427-35

<sup>2</sup> Mosti et al. Comparative study of two antimicrobial dressings in infected leg ulcers: a pilot study. J Wound Care. 2015 Mar;24(3):121-2; 124-7

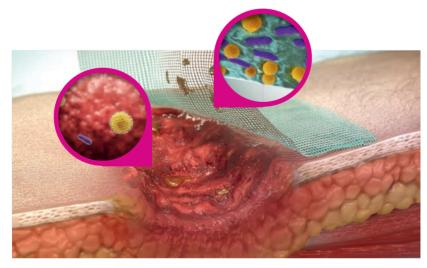
### Cutimed<sup>®</sup> Sorbact<sup>®</sup> safely binds bacteria purely physically



An **infected** and **colonised** wound.



**Cutimed**<sup>®</sup> **Sorbact**<sup>®</sup> is applied directly to the wound. Bacteria and / or fungi are attracted to the **Sorbact**<sup>®</sup> mesh.



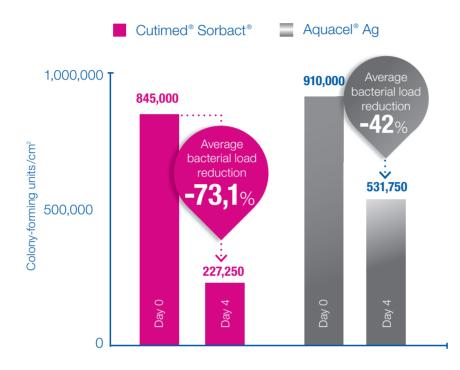
To learn more about **Cutimed® Sorbact®'s** purely physical efficacy and mode of action, please visit our **Cutimed®** YouTube channel:

Bound pathogens are removed with each dressing change



# Cutimed<sup>®</sup> Sorbact<sup>®</sup> has demonstrated proven effectiveness

In a randomised, comparative, single site study of 40 patients with leg ulcers, Cutimed<sup>®</sup> Sorbact<sup>®</sup> was more effective at reducing bioburden than Aquacel<sup>®</sup> Ag.<sup>1</sup>



Cutimed <sup>®</sup> Sorbact <sup>®</sup>							
Mode of action	Features	Benefits					
Purely physical mode of action	No release of antimicrobial agents	May help reduce potential for additional irritation					
	Does not release additional endotoxins <sup>2</sup>	May reduce potential to cause additional inflammation and delay in wound healing <sup>3</sup>					
	No known mechanism of resistance has been described	May help reduce the risk of generating resistant strains of bacteria					

<sup>1</sup> Mosti et al., Comparative study of two antimicrobial dressings in infected leg ulcers: a pilot study, Journal of Wound Care, 2015 Mar;24(3):121-2; 124-7

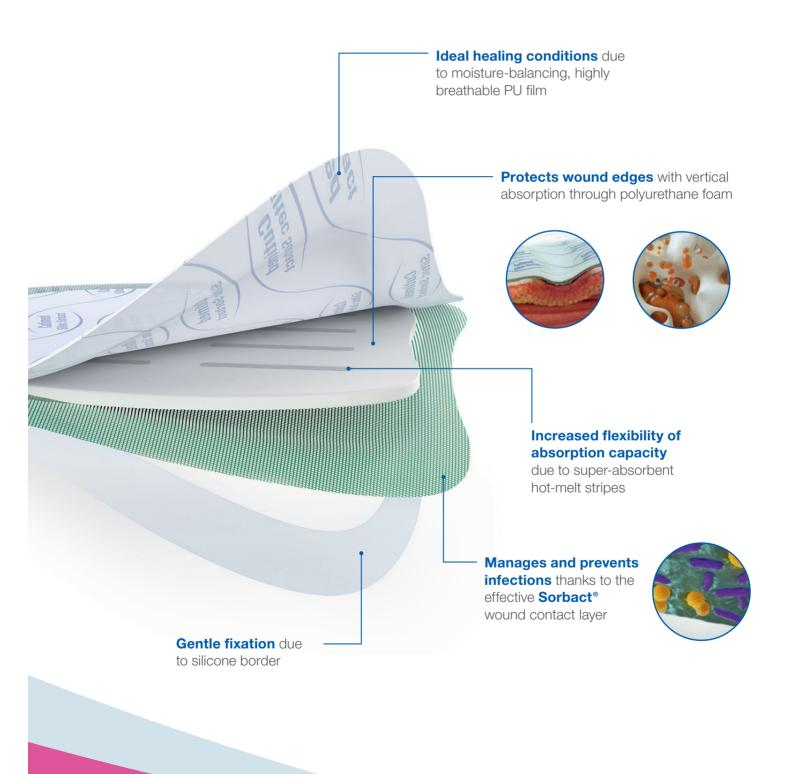
<sup>2</sup> As shown in vitro; Susilo YB, Husmark J, DACC Coated Wound Dressing and Endotoxin: Investigation on Binding Ability and Effect on Endotoxin Release from Gram-negative Bacteria. Poster presented at EWMA 2019.

<sup>a</sup> Ovington L. Bacterial toxins and wound healing. Ostomy Wound Manage. 2003 Jul;49(7A Suppl):8-12. Review

200002178 - Cutimed Sorbact Sales Aid Update-v3.indd 7

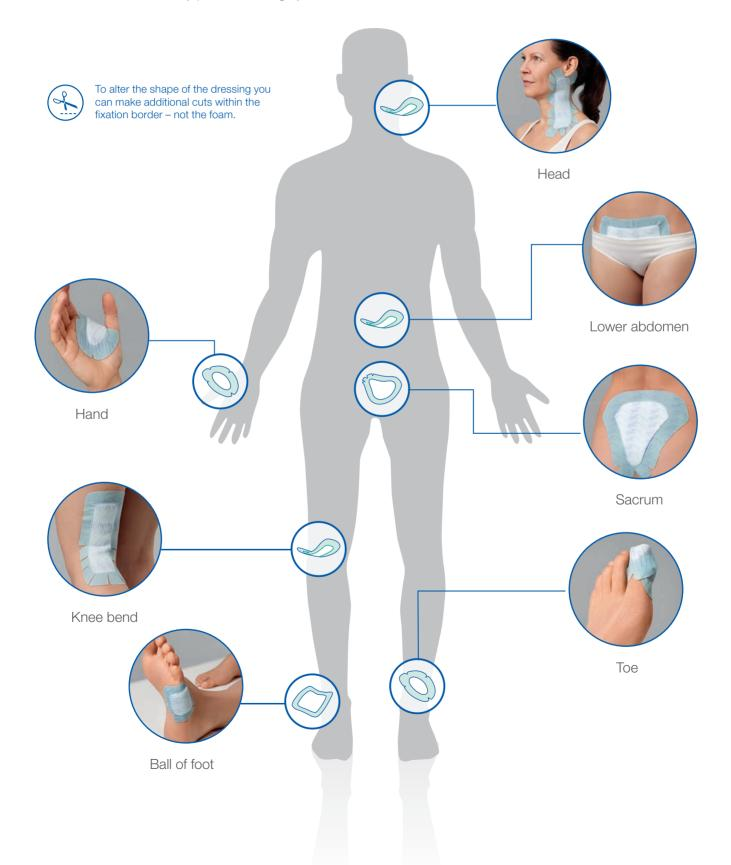


**Cutimed**<sup>®</sup> **Siltec**<sup>®</sup> **Sorbact**<sup>®</sup> combines the benefits of infection and exudate management by using a **bacteria-binding wound contact layer and an innovative, gentle foam.** It is suitable to manage the bacterial load in moderate to highly exuding wounds.



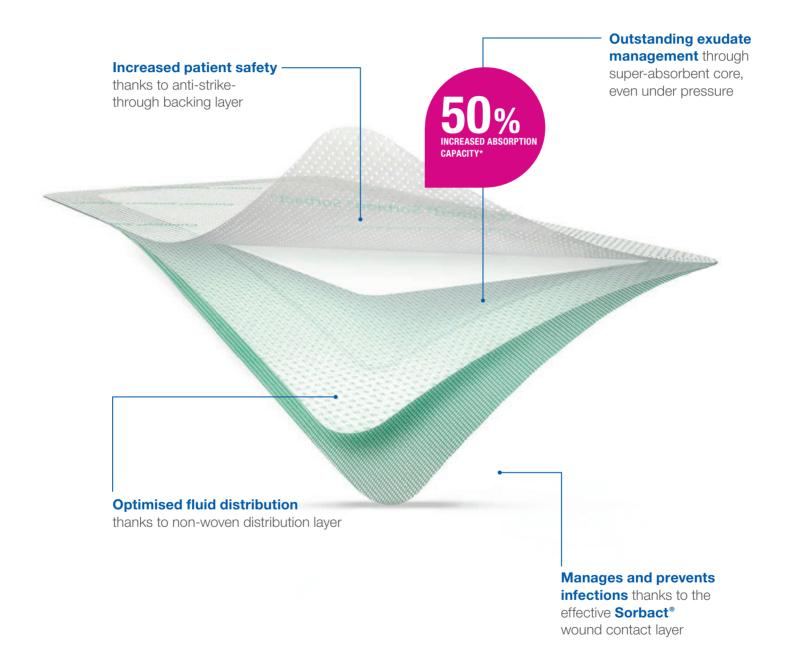
### Cutimed<sup>®</sup> Siltec<sup>®</sup> Sorbact<sup>®</sup> hints and tips for secure fixation on hard to dress areas

Due to the **special shapes** and ease of cutting, **Cutimed**<sup>®</sup> **Siltec**<sup>®</sup> **Sorbact**<sup>®</sup> can be used for all body parts, even highly contoured ones.



## Cutimed<sup>®</sup> Sorbion<sup>®</sup> Sorbact<sup>®</sup> powerful exudate management


**Cutimed® Sorbion® Sorbact®** enables safe infection management and handles **large amounts of exudate** at the same time due to the super-absorbent core.



\* In comparison to competitive super-absorbers - data on file.

### Cutimed<sup>®</sup> Sorbact<sup>®</sup> Hydroactive B stimulates the wound

**Cutimed® Sorbact® Hydroactive B** manages infections and stimulates **autolytic debridement** of fibrin and necrotic tissue.



### The Cutimed<sup>®</sup> Sorbact<sup>®</sup> range Full range selection guide

Product	Description
Cutimed <sup>®</sup> Sorbact <sup>®</sup> Swabs	An acetate swab coated with Sorbact® technology.
Cutimed <sup>®</sup> Sorbact <sup>®</sup> Dressing Pads	A Sorbact <sup>®</sup> technology coated swab with an absorbent pad.
Cutimed <sup>®</sup> Sorbact <sup>®</sup> Ribbon	Sorbact® technology coated cotton gauze.
Cutimed <sup>®</sup> Sorbact <sup>®</sup> Round Swabs	Sorbact® technology coated acetate fabric.
Cutimed <sup>®</sup> Sorbact <sup>®</sup> Gel	A Sorbact <sup>®</sup> technology coated swab coated with an amorphous hydrogel.
Cutimed <sup>®</sup> Sorbact <sup>®</sup> Hydroactive Cutimed <sup>®</sup> Sorbact <sup>®</sup> Hydroactive B	A Sorbact <sup>®</sup> technology coated swab combined with an absorbent, hydropolymer gel sheet.
Cutimed <sup>®</sup> Siltec <sup>®</sup> Sorbact <sup>®</sup>	A Sorbact <sup>®</sup> technology coated swab combined with a Cutimed <sup>®</sup> Siltec <sup>®</sup> B foam dressing.
Cutimed <sup>®</sup> Sorbion <sup>®</sup> Sorbact <sup>®</sup>	A Sorbact <sup>®</sup> technology coated super-absorbent dressing with strike through prevention backing layer.
Leukomed <sup>®</sup> Sorbact <sup>®</sup>	A Sorbact <sup>®</sup> technology coated post operative dressing with a waterproof film.

\*When using a secondary dressing, this may need to be changed more frequently. For infected wounds, it is important to monitor the wound daily.

When to use	Method of use	Frequency of change
Primary dressing for contaminated, colonised or infected superficial or deep wounds. Also suitable for fungal infection in the groin, in skin folds (e.g. under the breast) or between digits.	Primary dressing for either deep or superficial wounds. Swab dressings are sold as folded but are primarily used unfolded as an effective antimicrobial wound contact layer. Secondary dressing required.	Can be left in place for up to seven days. Please use clinical judgement depending on the wound condition.*
Suitable for all types of contaminated, colonised or infected wounds with low to moderate exudate levels.	Apply the green side of the dressing to the wound and retain with a bandage, tape or film dressing. Cannot be cut.	Can be left in place for up to seven days. Please use clinical judgement depending on the wound condition.*
All types of deep or cavity wounds showing signs of infection. Also suitable for fungal infection in the groin, in skin folds (e.g. under the breast) or between the digits.	Fill the wound with the dressing or place around digits or in skin folds if fungal infections are a problem.	Can be left in place for up to seven days. Please use clinical judgement depending on the wound condition.*
Use for dressing small, deep wounds.	Retain with a secondary dressing.	Can be left in place for up to seven days. Please use clinical judgement depending on the wound condition.*
Can be used for all types of dry, sloughy or low exuding wounds that are contaminated, colonised or infected.	Apply directly to the wound. Cover with an appropriate secondary dressing that does not absorb the hydrogel.	Recommended dressing change interval is one - three days depending on the wound exudate levels.*
Can be used for low to moderately exuding wounds that are contaminated, colonised or infected. Also supports autolytic debridement and helps to maintain a moist wound environment.	Use a bandage, tape or film to secure Cutimed <sup>®</sup> Sorbact <sup>®</sup> Hydroactive dressings. Cutimed <sup>®</sup> Sorbact <sup>®</sup> Hydroactive B has an atraumatic adhesive border - no additional fixation required.	The dressings should be changed as often as dictated by the wound condition or between one and four days. Change when the dressing is saturated (becomes cloudy or opaque).*
For moderate to highly exuding, contaminated, colonised or infected wounds. Can also be used as a secondary dressing for infected deep or cavity wounds.	Apply the pad to the wound. The dressings have a silicone adhesive border for retention.	The dressing should be changed as often as dictated by the wound condition or when the dressing is saturated. Usually between one and three days.*
For infected wounds or those at risk of infection with high to very high levels of exudate.	Apply ensuring green side of dressing has direct contact with wound bed, use appropriate fixation.	Dependent on condition of wound and clinical judgement. If conditions allow, may stay in place of up to seven days.
For surgical incisions, post operative dehisced wounds, lacerations, cuts and abrasions with low to moderate exudate levels.	Apply with green pad in direct contact with wound, smooth film securely to the skin and carefully remove application film using the blue handling strip.	Dependent on wound condition i.e. exudate level and presence of infection. Dressing should be changed at least twice a week.

Choose a dressing with a purely physical mode of action.

Cutimed® Sorbact® does not release any antimicrobial agents into the wound.

### Ordering information

Cutimed°	Wound pad	Size	Essity Product Code	Dressings per box	NHS SC Code	PIP Code
Dressing pads		7 x 9cm	72161-01	1 x 5	ELY214	232-4291
Dressing fabric with absorbent core		7 x 9cm	72161-00	1 x 40	-	-
	7	10 x 10 cm	72162-01	1 x 5	ELY215	232-4309
		10 x 10 cm	72162-00	1 x 40	-	-
		10 x 20 cm	72163-00	1 x 20	ELY219	232-4317
Ribbon gauzes For use in cavity wounds of all kinds		2 x 50 cm	72166-00	1 x 20	ELY218	339-9482
		5 x 200 cm	72167-00	1 x 10	ELY217	339-9490
Swabs		4 x 6 cm	72164-01	1 x 5	ELY212	232-4325
Flat, folded dressing for deep or		4 x 6 cm	72164-00	1 x 40		
superficial wounds		7 x 9cm	72165-01	1 x 5	ELY213	232-4333
		7 x 9cm	72165-00	1 x 40		
Round Swabs Preformed for deep and superficial wounds	8 (B) (B)	3cm	72168-00	1 x 70 (14 x 5)	ELY309	232-4341
Sorbact <sup>®</sup> Gel		7.5 x 7.5 cm	72611-00	1 x 10	ELY338	347-7015
Promotes autolytic debridement						
		7.5 x 15 cm	72611-01	1 x 10	ELY339	347-7023
Sorbact <sup>®</sup> Hydroactive	(5 x 6.5 cm)	7 x 8.5 cm	72646-03	1 x 10	ELY347	362-9961
Absorbent hydrogel core for low to	(10 x 10 cm)	14 x 14 cm	72646-04	1 x 10	ELY348	362-9979
moderately exuding wounds	(15 x 15 cm)	19 x 19 cm	72646-05	1 x 10	ELY349	362-9987
	(10 x 20 cm)	14 x 24 cm	72646-07	1 x 10	ELY351	363-0001
	(20 x 20 cm)	24 x 24 cm	72646-06	1 x 5	ELY350	362-9995
Sorbact <sup>®</sup> Hydroactive B (border)	(5 x 6.5 cm)	7 x 8.5 cm	79933-00	1 x 10	ELY500	374-5023
Absorbent hydrogel core for low to	(10 x 10 cm)	14 x 14 cm	79933-02	1 x 10	ELY501	374-5031
moderately exuding wounds;	(15 x 15 cm)	19 x 19 cm	79933-03	1 x 10	ELY502	374-5049
adhesive border	(10 x 20 cm)	14 x 24 cm	79933-04	1 x 10	ELY503	374-5056
Siltec <sup>®</sup> Sorbact <sup>®</sup>	(4 x 4 cm)	7.5 x 7.5 cm	73251-00	1 x 10	ELY505	377-3470
Super-absorbent foam dressing	(6 x 6 cm)	10 x 10 cm	73251-16	1 x 10	TBC	377-3488
for low to moderately exuding	(5 x 16.5 cm)	10 x 22.5 cm	73251-14	1 x 10	TBC	377-3504
wounds; silicone adhesive border	(8.2 x 8.2 cm)	12.5 x 12.5 cm	73251-01	1 x 10	ELY506	377-3520
	(10 x 10 cm)	15 x 15 cm	73251-02	1 x 10	ELY507	377-3538
	(12.3 x 12.3 cm)		73251-03	1 x 5	ELY508	377-3546
	(16.5 x 16.5 cm)	22.5 x 22.5 cm	73251-04	1 x 5	ELY509	377-3553
Siltec° Sorbact° (oval)	(3 x 6 cm)	7 x 10 cm	73251-18	1 x 10	TBC	TBC
Siltec° Sorbact° (sacrum)		17.5 x 17.5 cm	73251-05	1 x 5	ELY510	377-3546
		23 x 23 cm	73251-06	1 x 5	ELY511	377-3553
Sorbion <sup>®</sup> Sorbact <sup>®</sup>	(8 x 9 cm)	10 x 10 cm	72698-00	1 x 10	TBC	408-6815
Super-absorbent dressing for	(7.7 x 17.8 cm)	10 x 20 cm	72698-01	1 x 10	TBC	408-6807
highly exuding wounds	(17.8 x 17.8 cm)	20 x 20 cm	72698-02	1 x 10	TBC	408-6823
	(17.5 x 27.5 cm)	20 x 30 cm	72698-03	1 x 10	TBC	408-6799
Leukomed <sup>®</sup> Sorbact <sup>®</sup>						
Especially suitable for use	(2.8 x 3.8 cm)	5 x 7 cm	76199-00	1 x 20	ELY578	TBC
	(4 x 6.5 cm)	8 x 10 cm	76199-01	1 x 20	ELY579	TBC
in post-operative wounds	(4 x 11 cm)	8 x 15 cm	76199-02	1 x 20	ELY580	TBC
	(5 x 15 cm)	10 x 20 cm	76199-02	1 x 20	ELY581	TBC
	(5 x 20 cm)	10 x 25 cm	76199-03	1 x 20	ELY582	TBC
	(5 x 25 cm)	10 x 30 cm	76199-04	1 x 20	ELY583	TBC
	(5 x 30 cm)	10 x 35 cm	76199-06	1 x 20	ELY584	TBC
	(2.8 x 3.8 cm)	5 x 7.2 cm	76199-00	1 x 3	EL1584 ELY585	TBC
	(4 x 6.5 cm)	8 x 10 cm	76199-07	1x3	ELY586	TBC
	(= x 0.0011)	0 1 10011	10100-00	1.0	LLIUUU	100

\*These dressings require an additional dressing on top to ensure proper exudate management.

Sorbact<sup>®</sup> is a registered trademark of ABIGO Medical AB. Cutimed and Leukomed are registered trademarks of BSN medical GmbH. Contact your local Account Manager or email concierge.service@essity.com to request an evaluation sample. See for yourself – it's time to go green!



### $\mbox{Cutimed}^{\circ}$ Sorbact $^{\circ}$ is suitable for clean, colonised and infected wounds such as:

- Chronic wounds (e.g. venous, arterial, diabetic or pressure ulcers)
- Postoperative dehisced wounds
- Traumatic wounds
- Wounds after excision of fistulas and abscesses
- Dermal fungal infections

The appropriate Cutimed<sup>®</sup> Sorbact<sup>®</sup> dressing needs to be chosen out of the entire portfolio.



\* Promotes autolytic debridement in sloughy or partially **necrotic wounds.** 



Cutimed®, an Essity brand



Essity T/A BSN medical Limited PO Box 258 • Willerby • Hull • HU10 6WT www.bsnmedical.co.uk Tel: 01482 670100 • Fax: 01482 670111 E-mail: advancedwoundcare.uk@essity.com